

Mass Fusion Splicer 90R12

Designed to keep you going






Mass Fusion Technology

The 90R12 mass fusion splicer has a wide heating area for up to 12 fibers. The wide electrode gap melts the fibers uniformly and has real-time arc discharge control by analyzing the arc's brightness intensity. The 90R12 does not have active core alignment mechanisms, however, during the

discharge, fiber surface tension effects minimize preexisting offsets.

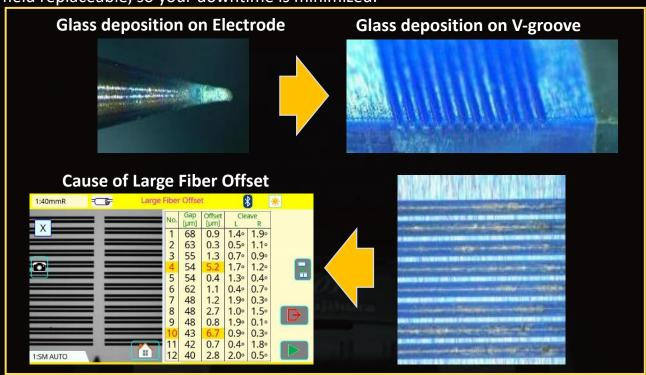


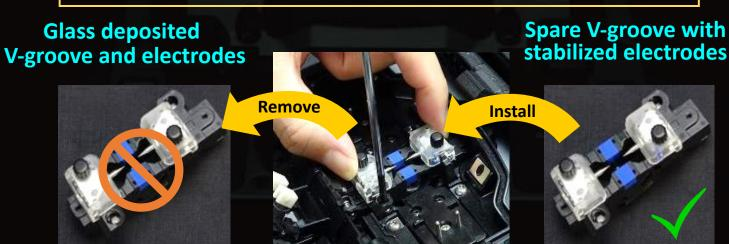
Analyzing arc power by observing the brightness intensity

Advanced Innovation

Replaceable V groove

The 90R12 mass fusion splicer includes a spare set of 12 fiber V-grooves with electrodes installed and ready to splice as part of the standard package. These spare V-grooves are field replaceable, so your downtime is minimized.






Universal Features

1. Universal Fiber Holder


The FH-70-12 fiber holder is compatible with many types of 12 fiber ribbon, such as 0.3mm or 0.4mm thick encapsulated ribbons and 200 μ m or 250 μ m coated Spider Web Ribbon (SWR). The 250 μ m pitch V-grooves in the FH-70-12 fiber holder simplify SWR

loading and ribbon preparation.





FH-70-12

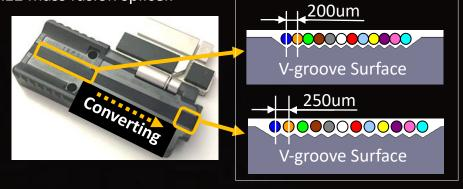


2. Pitch Conversion Fiber Holder

The pitch conversion fiber holder, FH-70-12PC, enables pitch conversion of individual 200µm coated fibers from a 200µm to 250µm pitch. The pitch converted 200µm fibers can now be loaded in the 90R12 mass fusion splicer.




FH-70-12PC



3. Ribbonizing Tool

The RT-02 is a tool which enables quick and easy ribbonization of 12 individual fibers into a temporary ribbon which can be spliced using an 90R12. No glue or adhesive is required when using this ribbonizing tool since the arranged fibers are immediately loaded into the fiber holder. The RT-02 doesn't require the user to insert the fibers in the color code sequence, which is necessary with other ribbon arrangement tools. The user can choose any fiber at random, and place in the correct slot by referring to the color code label on the tool. The RS-02 is applicable to ribbonize both 200 μ m and 250 μ m coated fibers. It's also capable of ribbonizing 200 μ m coated fibers into 250 μ m pitch ribbon using the FH-70-12PC pitch conversion fiber holder.





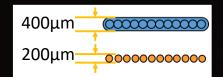
Ribbonizing 200µm coating fiber

4. Necessary Tools for Mass Fusion Splicing

12 Fiber Ribbon Structure		Fiber Holder	Ribbonizing Tool
SWR and Encapsulated	250um coating diameter with 250μm pitch	FH-70-12	Not required
Ribbon	200um coating diameter with 250μm pitch	FH-70-12	
Non-ribbonized	250μm coating diameter		RT-02 or FAT-04
Fibers	200μm coating diameter	FH-70-12PC	RT-02

5. Universal Ribbon Stripper

The RS series ribbon strippers are compatible with 200 μm to 400 μm coated fibers without replacing the stripper blades.



Available thickness range



6. Universal Tube Heater

The 90R12 mass fusion splicer can accommodate a max 6.0mm diameter heat sleeve before shrinking. As a result, it supports a wide range of protection sleeve sizes.



User Friendly

1. Automated Functionality

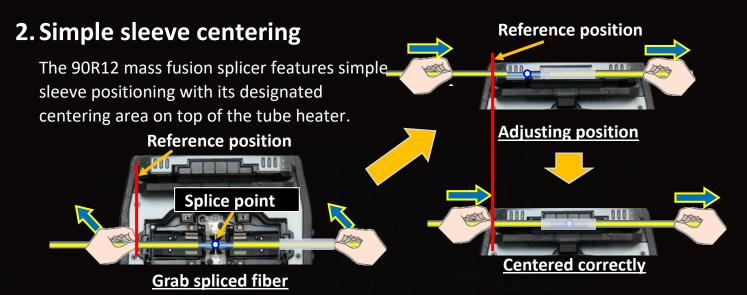
The automated wind protector and heater clamps support the operator in completing the entire splicing process with minimal manual steps.



Automated open-close Wind protector



Automated Tube heater clamp




3. Carrying Case

There are multiple ways to utilize the 90R12 carrying case. The 90R12 is ready to use just by opening the case, but it is also possible to use the 90R12 on top of the carrying case or only with the work tray depending on the work environment.



4. Work Tray

The newly designed work tray has many functions. There are two drawers for storage, and the drawers are large enough to store tools or battery packs. Also, the work tray can be divided in two, so it is configurable to fit your work space.




Plenty of space in carrying case







Battery packs



Large storage space under work tray

Active Blade Management Technology

1. Automatic Blade Rotation

The 90R12 fusion splicer and CT50 fiber cleaver are enabled with wireless data connectivity. This capability allows automatic cleaver blade rotation when the splicer judges the blade is worn. Also, the 90R12 fusion splicer can connect to two CT50s and



2. Blade Life Management

The 90R12 fusion splicer displays the remaining blade life and informs the user when a blade height change, position change, or new blade is required.





3. Stripping Condition Control

When the user changes the splice mode, e.g. from 12 fiber ribbon splice mode to SWR fiber splice mode, the ribbon stripper RS03 automatically changes its heating temperature and time with a wireless command from the splicer.





Heat temperature changes in accordance with Splice mode


Standard Package

90R12 Standard package

Item	Model	Qty
Mass Fusion Splicer	90R12	1 pc
(1) Battery Pack *	BTR-15	1 pc
(2) AC Adapter	ADC-20	1 pc
(3) AC Power Cord	ACC-14, 15, 16 or 17	1 pc
(4) USB Cable	USB-01	1 pc
(5) Fusion Splicer Strap	ST-02	1 pc
(6) Electrodes (on spare V-groove)	ELCT2-16B	1 pair
(7) 12 fiber V-groove (spare)	VG12-01	1 pc
(8) Hexagonal Wrench	HEX-01	1 pc
(9) V-groove Cleaning Brush	VCB-01	1 pc
(10) Carrying Case	CC-39	1 pc
(11) Work Tray Left	WT-09L	1 pc
(12) Work Tray Right	WT-09R	1 pc
(13) Work Tray J-Plate	JP-09	1 pc
(14) Tripod Screw	TS-03	2 pcs
(15) Carrying Case Strap	ST-03	1 pc
(16) Alcohol Dispenser	AP-02	1 pc
(17) Quick Reference Guide	QRG-03-E, C or J	1 pc
Ribbon Fiber Stripper	RS03 or RS02	1 pc
(1) Battery Pack * (RS03 only)	BTR-12A	1 pc
(2) AC Adapter	ADC-09A	1 pc
(3) AC Power Cord	ACC-08, 09, 10, 11 or 12	1 pc
(4) Blade Cleaning Brush	BRS-02	1 pc
(5) Hexagonal Wrench	HEX-01	1 pc
Single Fiber Stripper	SS03 or SS01	1 pc
Optical Fiber Cleaver	CT50	1 pc
(1) Fiber Scrap Collector	FDB-05	1 pc
(2) Fiber Setting Plate	AD-10-M24	1 pc
(3) Case	CC-37	1 pc
(4) Hexagonal Wrench	HEX-01	1 pc
* Please follow IATA regulation when shipping the battery by air.		







Specifications

90R12 Specifications

ltem -		Specification
Fiber alignment method		Self cladding alignment
Ü		with melting surface tension
Fiber count can be spliced		Up to 12 fiber ribbon
Applicable	Fiber type	Single mode optical fiber
fiber	Cladding dia	Multi mode optical fiber Approx.125um
	Cladding dia.	Coating shape. : Refer to options
Applicable coating	Fiber holder	Cleave length : 10mm
		ITU-T G.652 : Avg. 0.05dB
		ITU-T G.651 : Avg. 0.02dB
	Splice loss *1	ITU-T G.653 : Avg. 0.08dB
Fiber splice		ITU-T G.655 : Avg. 0.08dB
performance		ITU-T G.657 : Avg. 0.05dB
	Splice time *2	SM FAST mode : Avg. 14 to 15sec.
	Oplice time 2	SM AUTO mode : Avg. 19 to 20sec.
Applicable	Sleeve type	Heat shrinkable sleeve
protection	Sleeve length	Max. 66mm
sleeve	Sleeve dia.	Max. 6.0mm before shrinking
Sleeve heat		40mm FP-05 mode : Avg. 38 to 40sec.
performance	Heat time *3	40mm FP-04T mode : Avg. 17 to 19sec.
periormanee		Single 40mm mode: Avg. 14 to 16sec.
Fiber tensile test force		Single 60mm mode: Avg. 13 to 15sec. Approx. 2.0N
Electrode life *4	5	Approx. 1,500 splices
Liectione life 4	Dimensions W	Approx. 1,300 splices Approx.170mm without projection
Physical	Dimensions D	Approx.173mm without projection
description	Dimensions H	Approx.150mm without projection
·	Weight	Approx. 2.6kg including battery
		Operate : -10 to 50 degreeC
Environmental	Temperature	Storage : -40 to 80 degreeC
condition	Humidity	Operate : 0 to 95%RH non-condensing
		Storage : 0 to 95%RH non-condensing
	Altitude	Max. 3,700m
AC adaptor	Input	AC100 to 240V, 50/60Hz, Max. 1.5A
	Туре	Rechargeable Lithium Ion
	Output	Approx. DC14.4V / 6,380mAh
Battery pack	Capacity *5	Approx. 165 splice and heat cycles
Dattery pack	Temperature	Recharge : 0 to 30 degreeC Storage : -20 to 30 degreeC
	Battery life *6	Approx. 500 recharge cycles
	LCD monitor	TFT 5 inches with touch screen
Display	Magnification	Approx. 20X : 12 ribbon to 60X : single
Illumination	V-grooves	LED lamp
	PC	USB2.0 Mini B type
	External	USB2.0 A type
Interface	LED lamp	Approx. DC5V, 500mA
	Ribbon Stripper	Mini DIN 6pin
		DC12V, Max. 1A
	Wireless *7	Bluetooth 4.1 LE
Data storage	Splice mode	100 splice modes
	Heat mode	30 heat modes
	Splice result Splice image	10,000 splices
Screw hole for tripod	Splice image	100 images 1/4-20UNC
Corew Hole for tripod		Splice mode select
	Automatic functions	by fiber count analysis
		Discharge power calibration
Other		Wind protector : open/close
features		Heater lid : open/close
		Heater clamp : open/close
	Reference guide	Video and PDF file stored in splicer
	Electrode	Replaceable without tool

90R12 Options

Item	Model	Remark
	FH-70-250	250µm coating diameter
	FH-70-900	900µm coating diameter
	FH-70-2	2 fiber ribbon
	FH-70-4	4 fiber ribbon
Fiber holder	FH-70-8	8 fiber ribbon
	FH-70-12	12 fiber ribbon
	FH-70-12PC	Pitch conversion for 12 fiber ribbon
	FH-FC-20	900µm in 2mm diameter jacket
	FH-FC-30	900µm in 3mm diameter jacket
	FH-60-LT900	900µm loose buffer fiber
Ribbonizing Tool	RT-02	200 to 250µm coating diameter
Tribbonizing 1001	FAT-04	250µm coating diameter with Glue
DC Adapter	DCA-03	Connect AC adapter not
		through battery
	DCC-20	Car cigar socket to
DC power cord		BTR15/DCA-03
Bo politor coru	DCC-21	Car battery to BTR-15/DCA-03
	DCC-11	Splicer to ribbon stripper
Transfer Clamp	CLAMP-DC-12	Transferring drop cable on
Hansier Claimp		work tray
	JP-10	Attaching to splicer, not to
J-Plate	01 -10	work tray
	JP-10-FC	JP-10 with fiber clamps
Protection sleeve	FP-04(T)	40mm up to 8 fiber ribbon
1 TOLCOLIO I SICCYC	FP-05	40mm up to 12

Notes

- *1: Measured with a cut-back method relevant to ITU-T and IEC standard after splicing Fujikura identical fibers. The average splice loss changes depending on the environmental condition and fiber characteristics.
- *2: Measured at room temperature. The definition of splice time is from the fiber image appeared in LCD monitor to the estimated loss displayed. The average splice time changes depending on the environmental conditions, fiber type, and fiber characteristics.
- *3: Measured at room temperature with the AC adapter. The heat time is defined from the start beep sound to the finish beep sound. The average heat time changes depending on the environmental conditions, sleeve type and battery pack condition
- *4: The electrode life changes depending on the environmental conditions, fiber type and splice modes.
- *5: Test condition
 - (1) Splice and heat time: 2 minutes cycle With 12 fiber ribbon and FP-05 sleeve
 - (2) Using the splicer power save settings
 - (3) Using a not degraded battery
 - (4) At room temperature

The battery capacity changes when testing with different conditions from the above.

- *6: The battery capacity halves after approx. 500 discharge and recharge cycles. The battery life is shortened further when using outside of the storage temperature range, operating temperature range, or if completely discharged by storing for a long time without recharding.
- recharging.
 *7: Bluetooth® mark and logos are the registered trademarks of Bluetooth SIG, Inc.

SS01/03 Specifications



Item SS01 250um 1) Stripping coating dia. 250um Fiber dia. after stripping 125um cladding 125um cladding 2) Stripping coating dia. 900um None Fiber dia. after stripping None 250um coating 2000 to 3000um 3) Stripping coating dia. None Fiber dia. after stripping None 900um coating Approx. 164 x 45 x 5mm Dimension Weight Approx. 100g

Fiber Protection Sleeve Specifications

Item	FP-03/FPS series	FP-04/05 series	
Outer tube material	Polyethylene		
Inner tube material	Ethylene-Vinyl Acetate		
Strength member	Stainless Quartz glass		
Lie de alexinie en enetien	Temperature: -10 to 50 degreeC		
Heat shrink operation	Humidity: 0 to 95% non-condensing		
C4	Temperature: -40 to 60 degreeC		
Storage	Humidity: 0 to 95% non-condensing		

Specifications

CT50 Specifications

ltem		Specifications
	Ethan America	Single mode optical fiber
	Fiber type	Multi mode optical fiber
Applicable fiber	Fiber count	Up to 16 fiber ribbon
	Cladding dia.	Approx. 125um
Applicable	Fiber plate	AD-10-M24 : Max. 900µm coating diameter
coating	· ibo. piato	AD-50 : Max. 3mm coating diameter
	Fiber holder	Coating shape. : Refer to splicer options
		AD-10-M24 : 5 to 20mm *1
Cleave length		AD-50 [CD : coating diameter]
	Fiber plate	CD= 250µm or less : 5 to 20mm *1
		250μm < CD < 1000μm : 10 to 20mm
		1000μm < CD < 3mm : 14 to 20mm
	Fiber holder	Approx. 10mm
Cleave angle *2	Single fiber	Avg. 0.3 to 0.9 degrees
	Fiber ribbon	Avg. 0.3 to 1.2 degrees
Blade life *3		Approx. 60,000 fiber cleaves
	Dimensions W	Approx. 120mm when closing the lever
Physical	Dimensions D	Approx. 95mm when closing the lever
description	Dimensions H	Approx. 58mm when closing the lever
a o o o p ti o	Weight	Approx. 305g
		including battery and AD-10-M24
	Temperature	Operate : -10 to 50 degreeC
Environmental		Storage : -40 to 80 degreeC
condition	Humidity	Operate: 0 to 95% non-condensing
	riamilalty	Storage: 0 to 95% non-condensing
Battery		2 pieces of LR03/AAA dry battery
Wireless interface *4		Bluetooth 4.1 LE
Screw hole for tripod		1/4-20UNC
Other features	Blade rotation	Motorized rotation
	Diade Totation	Manual rotation dial
	Replaceable	Blade
	parts	Clamp arm

CT50 Options

Item	Model Name	Remark
Blade	CB-08	Blade for replacement
Clamp Arm	ARM-CT50-01	Clamp arm with anvil for replacement
Fiber Scrap Collector	FDB-05	Spare scrap collector
Side cover	SC-CT50-01	Side cover instead of scrap collector

Notes

- *1: When the cleave length is from 5 to 10mm, the coating diameter should be 250µm or less. Also, a blade height adjustment is required before cleaving. The average cleave angle is worse than the specification when the cleave length is 5 to 10mm.
- *2: Measured with an interferometer at room temperature, not with a splicer. A new blade was used to cleave both the single fibers and 12 fiber ribbons. The cleave length is set from 10 to 16mm. The average cleave angle changes depending on the environmental conditions, blade condition, operating method, and cleanliness.
- *3: The blade life changes depending on the environmental conditions, operating method, and the fiber type cleaved.
- *4: Bluetooth® mark and logos are the registered trademarks of Bluetooth SIG, Inc.

RS03 Specifications



Itom Chaoifications			
Item		Specifications	
Applicable	Fiber type	Single mode optical fiber	
		Multi mode optical fiber	
fiber	Fiber count	Up to 16 fiber ribbon	
	Cladding dia.	Approx. 125um	
	Coating dia.	200 to 400um	
Strip length		Max. 35mm	
Heat time *1		Approx. 3sec	
riodi timo i		Approx. 5sec with Eco-mode	
Heat temperature		85 to 140 degree C	
	Dimensions W	Approx.156mm without projection	
Physical	Dimensions D	Approx.49mm without projection	
description	Dimensions H	Approx.37mm without projection	
	Weight	Approx. 265g including battery	
	Temperature	Operate : -10 to 50 degreeC	
Environmental	Temperature	Storage : -40 to 80 degreeC	
condition	Humidity	Operate: 0 to 95%RH non-condensing	
		Storage: 0 to 95%RH non-condensing	
AC adaptor	Input	AC100 to 240V, 50/60Hz, Max. 0.58A	
DC adaptor	Input	DC10 to 17V, Approx. 1A	
<u> </u>	Туре	Rechargeable Lithium Ion	
	Output	Approx. DC7.2V / 1,840mAh	
Battery	Capacity *2	Approx. 600 times with Eco-mode	
	Temperature	Recharge: 0 to 40 degreeC	
		Storage: -20 to 30 degreeC	
	Battery life *3	Approx. 500 recharge cycles	
Wireless interface *4		Bluetooth 4.1 LE	
Other	Strip operation	Lower stripping force than previous model	
features	Setting change	Controlled from splicer or smartphone	
	Souring Silarings	Controlled from opinion of official opinions	

RS03 Options

Item	Model Name	Remark
Spacer	SPA-RS02-08	Coating length 8mm
DC power cord	DCC-11	Splicer to ribbon stripper

Notes

- *1: Measured at room temperature. The heat time changes depending on the environmental conditions and fiber coating type.
- *2: Tested at room temperature with a not degraded battery and Eco-mode. The number of cycles changes depending on the environmental conditions, stripper settings and battery condition.
- *3: The battery capacity halves after approx. 500 discharge and recharge cycles. The battery life is shortened further when using outside of the storage temperature range, operating temperature range, or if completely discharged by storing for a long time without recharging.
- *4: Bluetooth® mark and logos are the registered trademarks of Bluetooth SIG, Inc.





Please visit our web site!

https://www.fusionsplicer.fujikura.com

Fujikura Ltd.	1-5-1, Kiba, Koto-ku, Tokyo 135-8512, Japan General inquiries : +81-3-5606-1164 Service & support : +81-43-484-3962 https://www.fujikura.com
Fujikura Asia Ltd.	438A Alexandra Road, Block A Alexandra Technopark #08-03 Singapore 119967 General inquiries, Service & support : +65-6-278-8955 https://www.fujikura.com.sg
Fujikura Europe Ltd.	C51 Barwell Business Park, Leatherhead Road, Chessington, Surrey KT9 2NY, General inquiries : +44-20-8240-2000 Service & support : +44-20-8240-2020 https://www.fujikura.co.uk
AFL	260, Parkway East, Duncan, SC29334, USA General inquiries: +1-800-235-3423 Service & support: +1-800-866-3602 https://www.aflglobal.com
Fujikura (China) Co., Ltd.	7th Floor, Shanghai Hang Seng Bank Tower, 1000 Lujiazui Ring Road, Pudong New Area, Shanghai 200120, CHINA General inquiries, service & support : +86-21-6841-3636 http://www.fujikura.com.cn